

Contents

port Parameters	. 1
onomy Overview	2
storic & Projected Trends	. 3
pulation Characteristics	5
dustry Characteristics	. 7
siness Characteristics	12
orkforce Characteristics	13
lucational Pipeline	17

Report Parameters

2 ZIPs

34142 Immokalee, FL (in Collier county)

34143

Immokalee, FL (in Collier county)

Class of Worker

QCEW Employees, Non-QCEW Employees, and Self-Employed

The information in this report pertains to the chosen geographical areas.



Economy Overview

36,772

Population (2022)

Population grew by 4,044 over the last 5 years and is projected to grow by 2,473 over the next 5 years. 7,898

Total Regional Employment

Jobs decreased by 1,161 over the last 5 years and are projected to decrease by 9 over the next 5 years.

\$64.1K

Avg. Earnings Per Job (2022)

Regional average earnings per job are \$16.8K below the national average earnings of \$80.9K per job.

Takeaways

- As of 2022 the region's population increased by 12.4% since 2017, growing by 4,044. Population is expected to increase by 6.7% between 2022 and 2027, adding 2,473.
- From 2017 to 2022, jobs declined by 12.8% in 2 Florida ZIPs from 9,059 to 7,898. This change fell short of the national growth rate of 3.4% by 16.2%. Labor force data is not available for 2 Florida ZIPs.
- There is no education attainment data for 2 Florida ZIPs.
- The top three industries in 2022 are Crop Production, Support Activities for Crop Production, and Medical Equipment and Supplies Manufacturing.

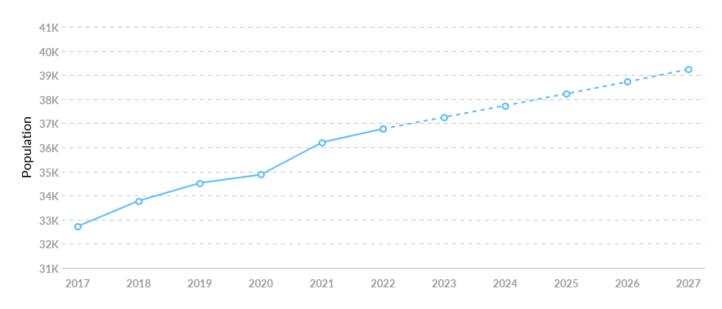
	Population (2023)	Labor Force (Jan 2023)	Jobs (2022)	Cost of Living	GRP	Imports	Exports
Region	37,255	N/A	7,898	117.7	\$1.48B	\$2.82B	\$1.82B
State	22,137,687	10,851,389	10,479,050	101.3	\$1.39T	\$973.82B	\$940.07B



Historic & Projected Trends

Population Trends

As of 2022 the region's population increased by 12.4% since 2017, growing by 4,044. Population is expected to increase by 6.7% between 2022 and 2027, adding 2,473.

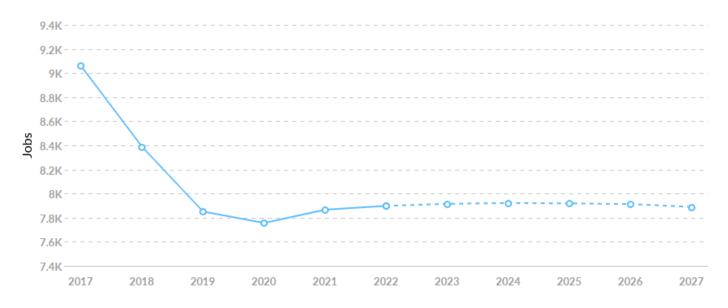


Timeframe	Population
2017	32,728
2018	33,786
2019	34,523
2020	34,871
2021	36,210
2022	36,772
2023	37,255
2024	37,735
2025	38,228
2026	38,720
2027	39,245



Job Trends

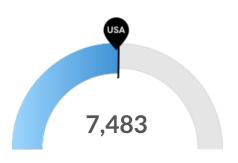
From 2017 to 2022, jobs declined by 12.8% in 2 Florida ZIPs from 9,059 to 7,898. This change fell short of the national growth rate of 3.4% by 16.2%.

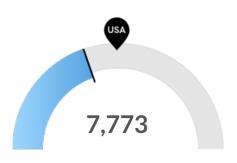


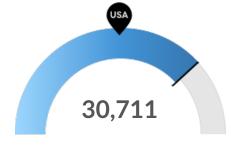
Timeframe	Jobs
2017	9,059
2018	8,389
2019	7,851
2020	7,756
2021	7,866
2022	7,898
2023	7,915
2024	7,921
2025	7,918
2026	7,913
2027	7,889



Population Characteristics







Millennials

Your area has 7,483 millennials (ages 25-39). The national average for an area this size is 7,396.

Retiring Soon

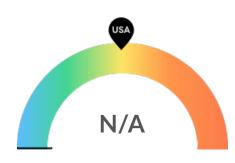
Retirement risk is low in your area. The national average for an area this size is 10,763 people 55 or older, while there are 7,773 here.

Racial Diversity

Racial diversity is high in your area. The national average for an area this size is 14,735 racially diverse people, while there are 30,711 here.



N/A



Veterans

Veterans data is not available at the ZIP level. Please choose a different region level to see this data.

Violent Crime

Crime data is not available at the ZIP level. Please choose a different region level to see this data.

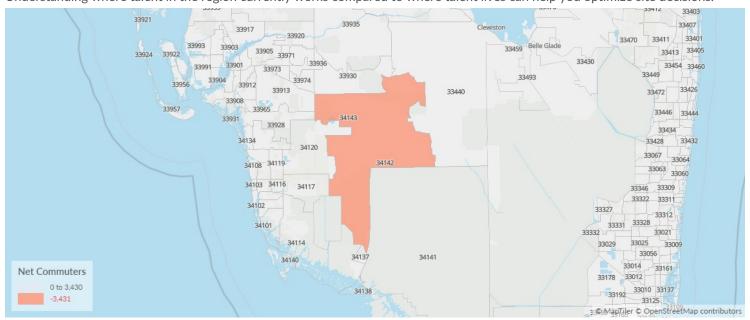
Property Crime

Crime data is not available at the ZIP level. Please choose a different region level to see this data.



Place of Work vs Place of Residence

Understanding where talent in the region currently works compared to where talent lives can help you optimize site decisions.



Where Talent Works

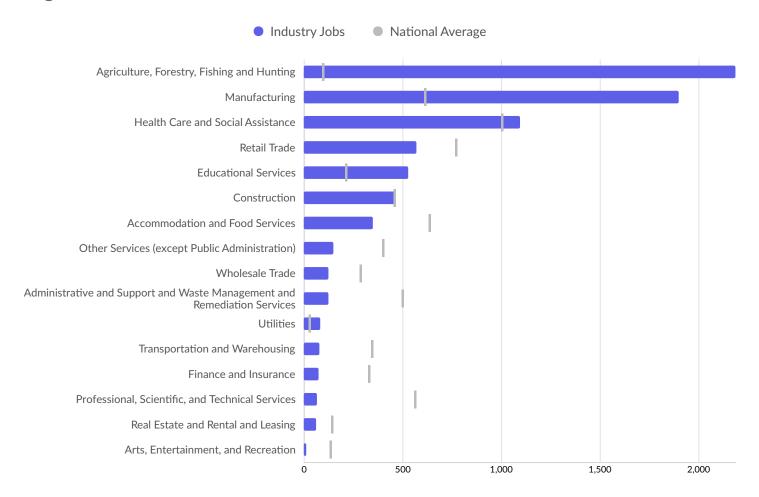
Where Talent Lives

ZIP	Name	2022 Employment	ZIP	ZIP Name	
34142	Immokalee, FL (in Collie	7,897	34142	Immokalee, FL (in Collie	11,328
34143	Immokalee, FL (in Collie	<10	34143	Immokalee, FL (in Collie	<10



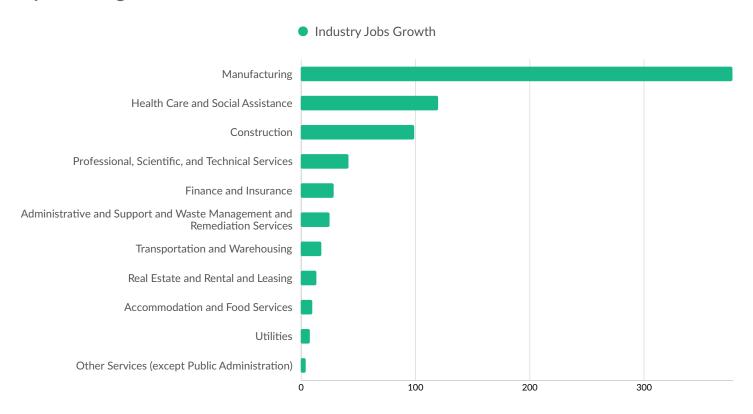
Industry Characteristics

Largest Industries



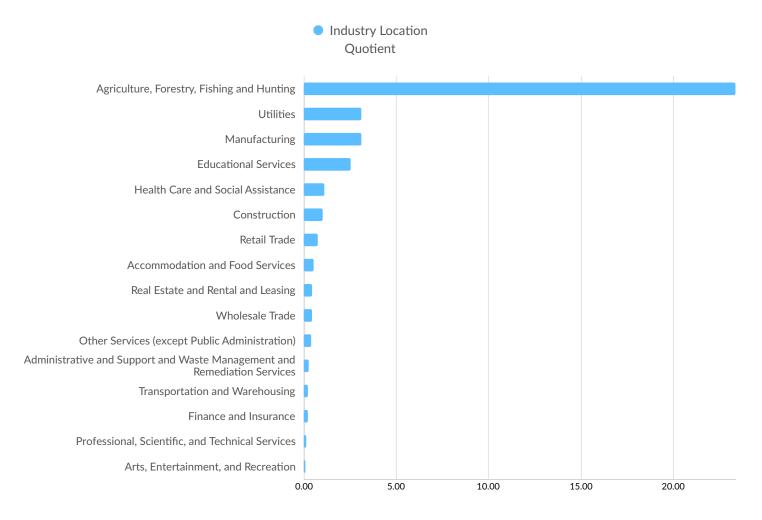


Top Growing Industries



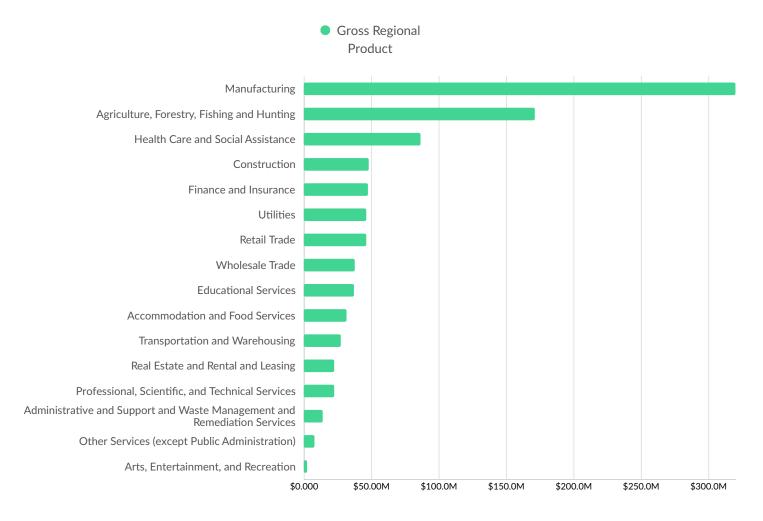


Top Industry Location Quotient



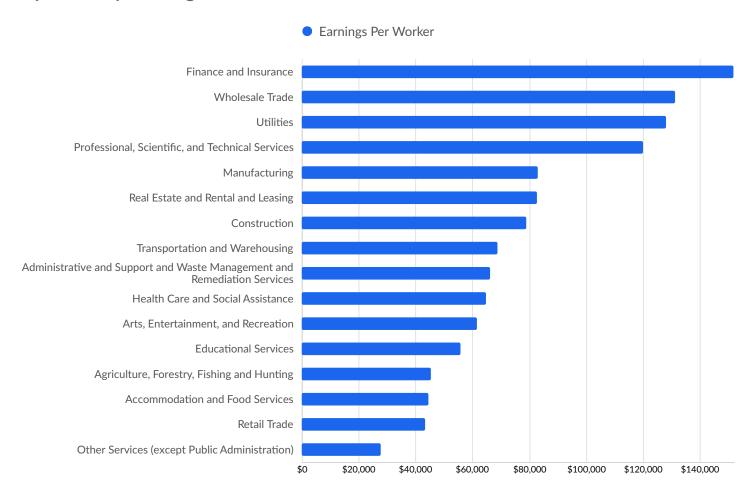


Top Industry GRP





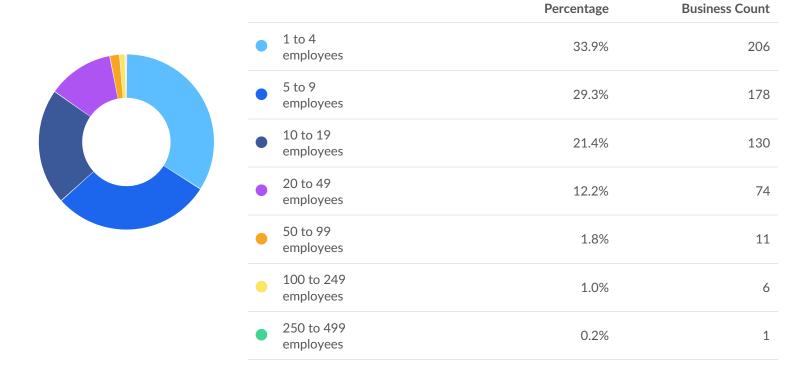
Top Industry Earnings





Business Characteristics

Business Size



^{*}Business Data by DatabaseUSA.com is third-party data provided by Lightcast to its customers as a convenience, and Lightcast does not endorse or warrant its accuracy or consistency with other published Lightcast data. In most cases, the Business Count will not match total companies with profiles on the summary tab.

0.2%

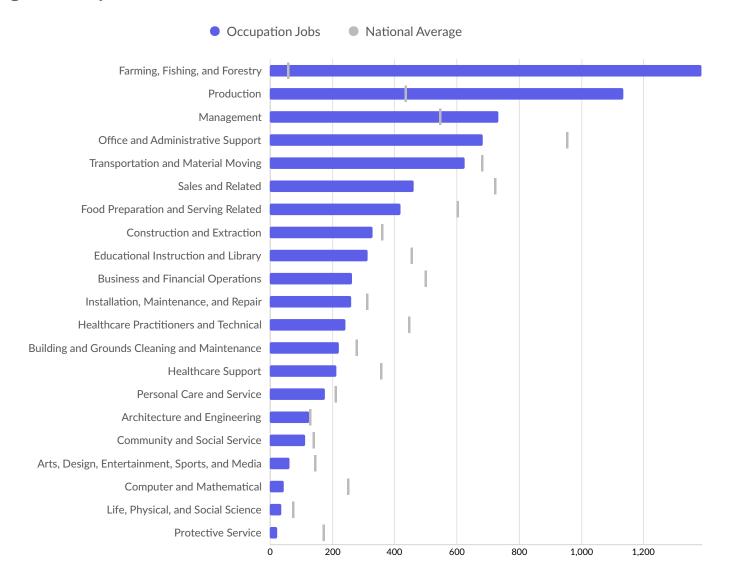
500+ employees

1



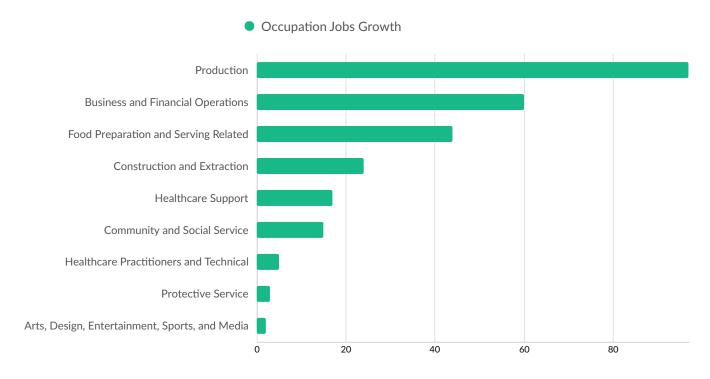
Workforce Characteristics

Largest Occupations





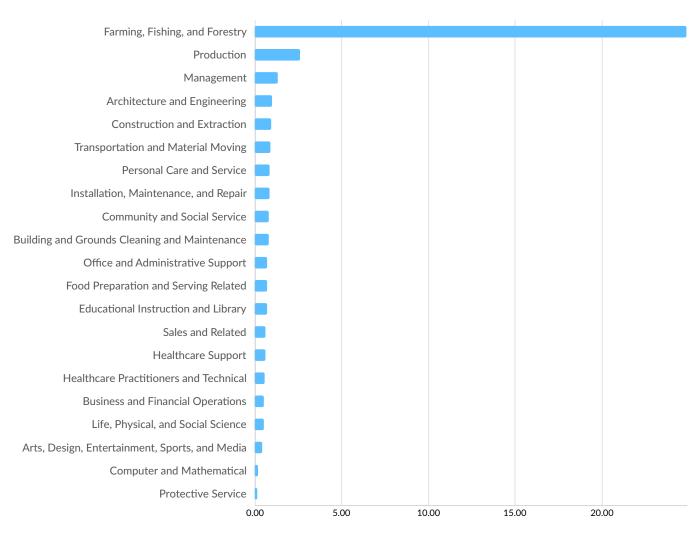
Top Growing Occupations





Top Occupation Location Quotient







Top Occupation Earnings



Postings data is not available for the currently selected region.

Underemployment data is not available for the currently selected region.



Educational Pipeline

In 2021, there were 523 graduates in 2 Florida ZIPs. This pipeline has grown by 60% over the last 5 years. The highest share of these graduates come from "Business Administration and Management, General" (Bachelor's), "Psychology, General" (Bachelor's), and "Theology/Theological Studies" (Bachelor's).

